

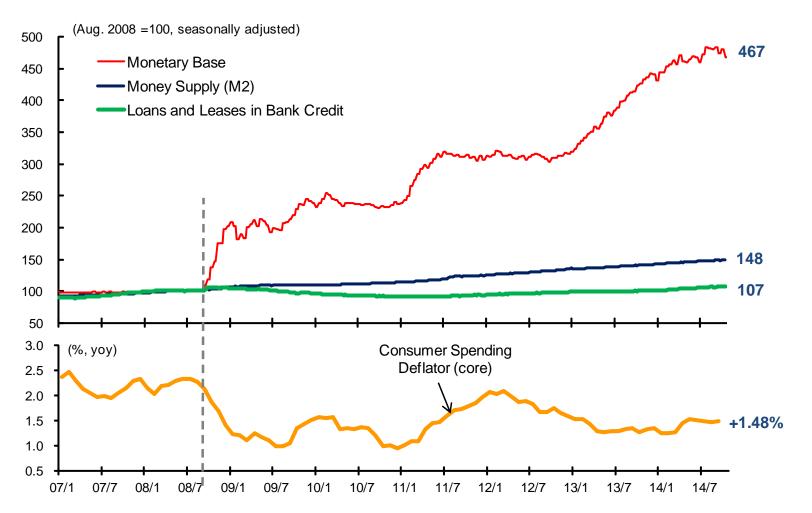
A Japanese Lesson for the Eurozone in Balance Sheet Recession

Richard C. Koo, Chief Economist Nomura Research Institute, Tokyo +81-3-5533-2160 <u>r-koo@nri.co.jp</u>

> See Appendix A-1 for important disclosures and the status of non-US analysts.

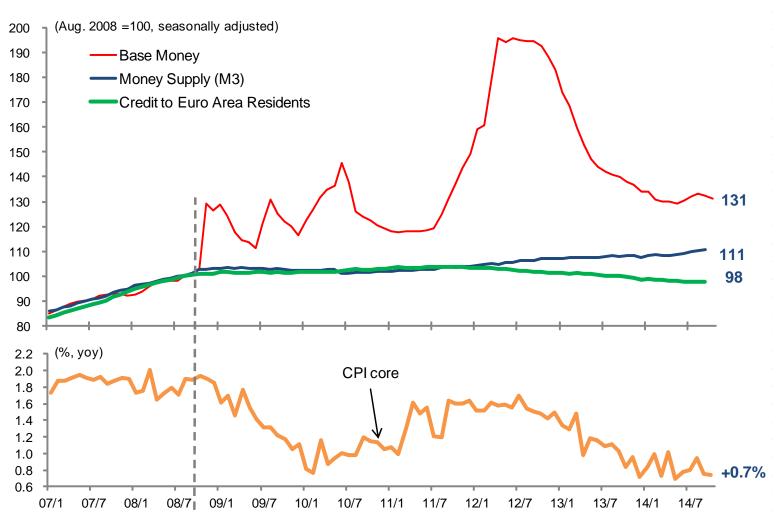
November 2014

Exhibit 1. Drastic Liquidity Injections Resulted in minimal Increases in Money Supply and Credit (I): US



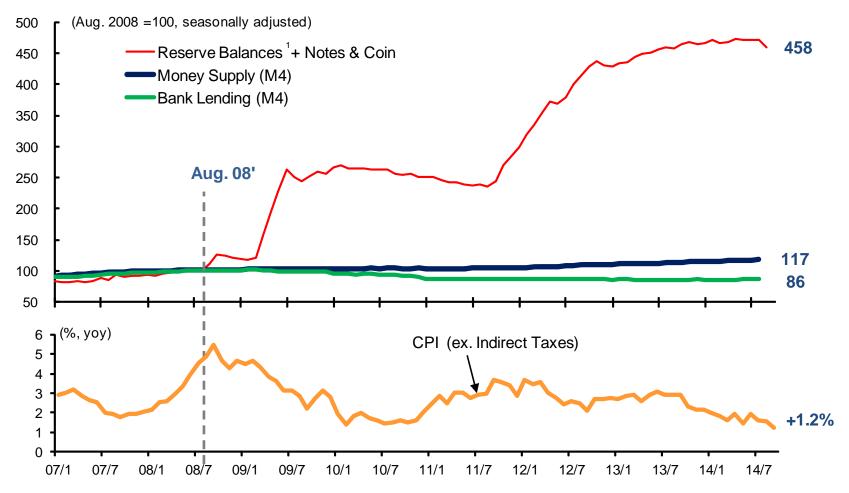
Note: Commercial bank loans and leases, adjustments for discontinuities made by Nomura Research Institute. Sources: Federal Reserve Board; US Department of Commerce

Exhibit 2. Drastic Liquidity Injections Resulted in minimal Increases in Money Supply and Credit (II): Eurozone



Note: Base money's figures are seasonally adjusted by Nomura Research Institute. Sources: European Central Bank; Eurostat

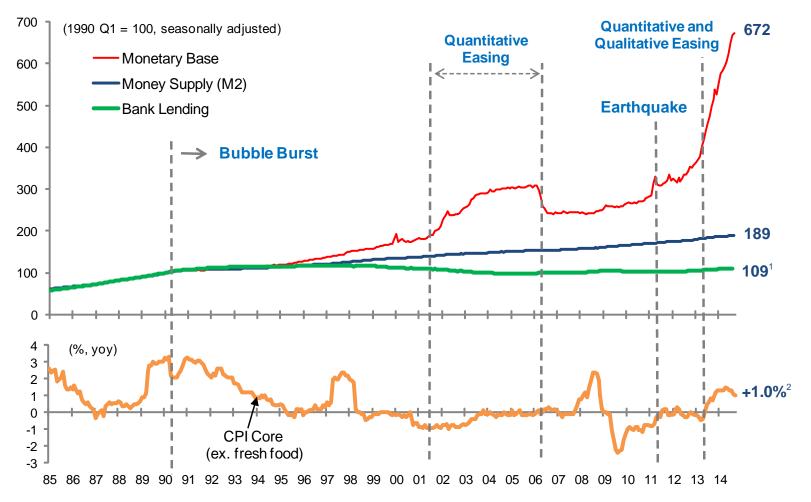
Exhibit 3. Drastic Liquidity Injections Resulted in minimal Increases in Money Supply and Credit (III): UK



Notes: 1. Reserve balances data are seasonally unadjusted.

2. Money supply and bank lending data exclude intermmediate financial institutions. Sources: Bank of England; Office for National Statistics, UK

Exhibit 4. Drastic Liquidity Injections Resulted in minimal Increases in Money Supply and Credit (IV): Japan

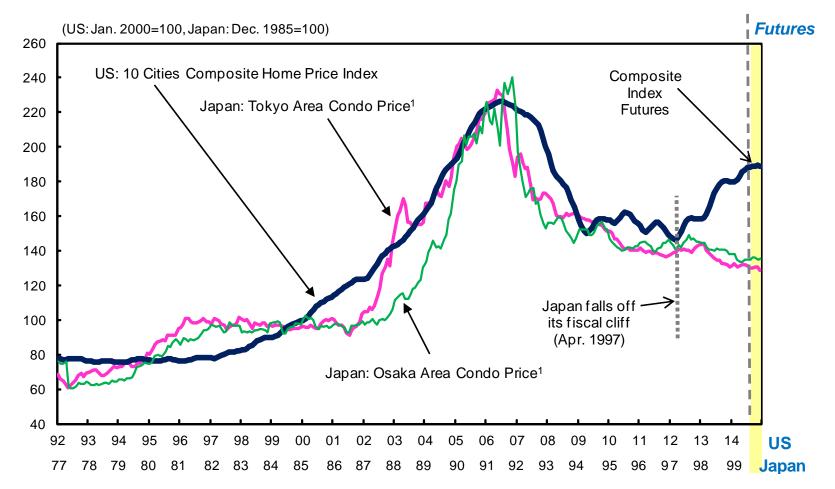


Notes: 1. Figures for bank lending are seasonally adjusted by Nomura Research Institute.

2. Excluding the impact of consumption tax. Source: Bank of Japan

Exhibit 5. The Cause of Breakdown in Monetary Transmission: Bursting of Debt-Financed Bubbles

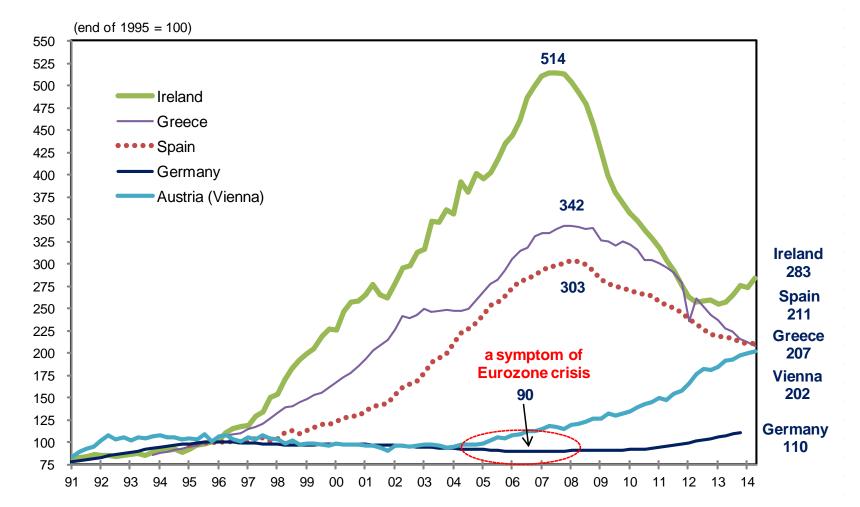
US House Prices Have Been Following the Japanese Experience



Notes: per m², 5-month moving average. As of Nov. 3, 2014. Sources: Bloomberg; Real Estate Economic Institute, Japan; S&P, S&P/Case-Shiller® Home Price Indices.

Exhibit 6. Europe also Experienced House Price Bubbles, except Germany and Austria





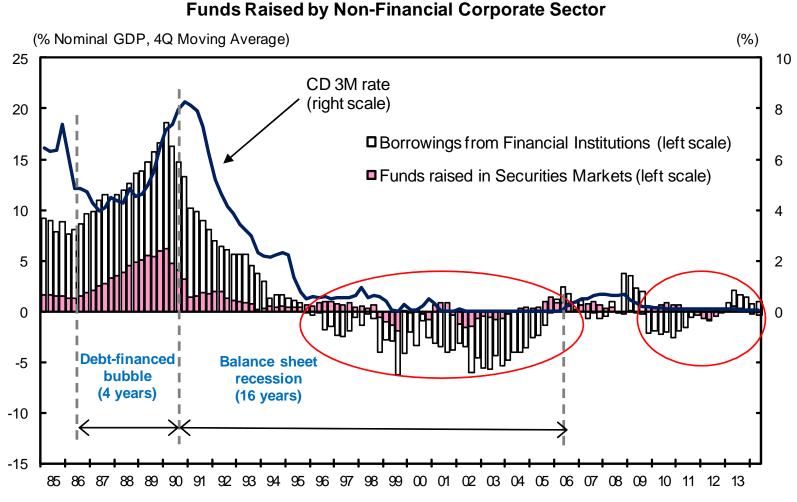
Notes: 1. Ireland's figures before 2005 are existing house prices only.

2. Greece's figures are flats' prices in Athens and Thessaloniki.

Sources: Nomura Research Institute, calculated from Bank for International Settlements data.

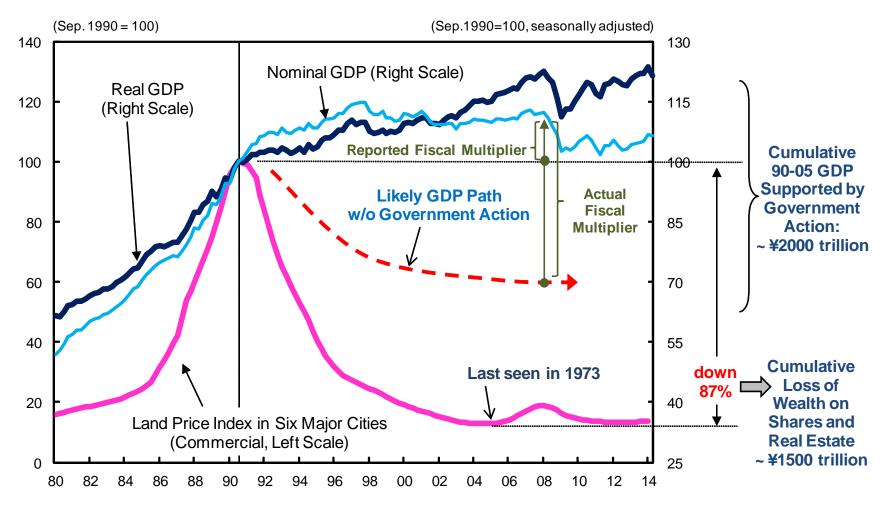
Exhibit 7. Japan's Corporate De-leveraging with Zero Interest Rates Lasted for over 10 Years





Sources: Bank of Japan; Cabinet Office, Japan

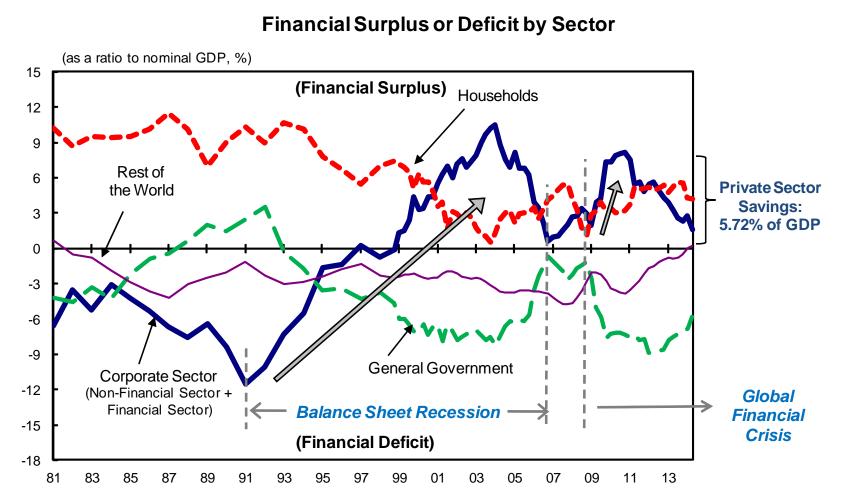
Exhibit 8. Japan's GDP Grew despite major Loss of Wealth and Private Sector De-leveraging



Sources: Cabinet Office, Japan; Japan Real Estate Institute

Exhibit 9. Japan's Challenge: Get Businesses to Borrow Money

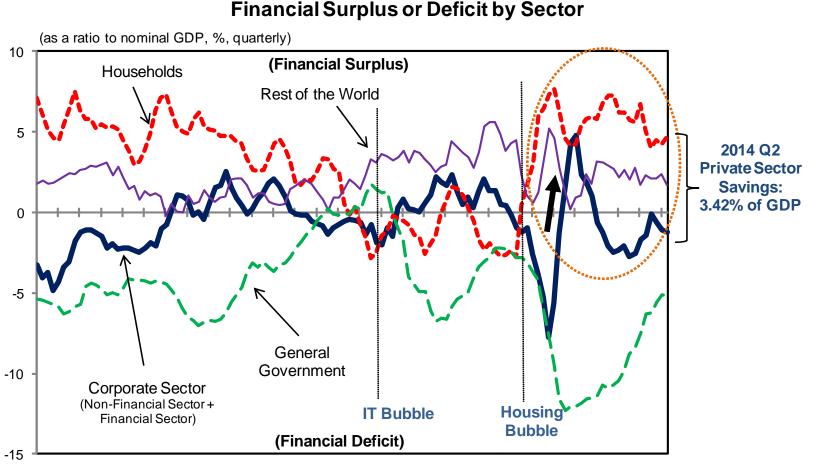




Note: All entries are four-quarter moving averages. For the latest figures, four-quarter averages ending in 2014 Q2 are used. Sources: Bank of Japan, *Flow of Funds Accounts*, and Government of Japan, Cabinet Office, *National Accounts*

Exhibit 10. US in Balance Sheet Recession: US Private Sector Saved on Average 5% of GDP since 2008 Q4

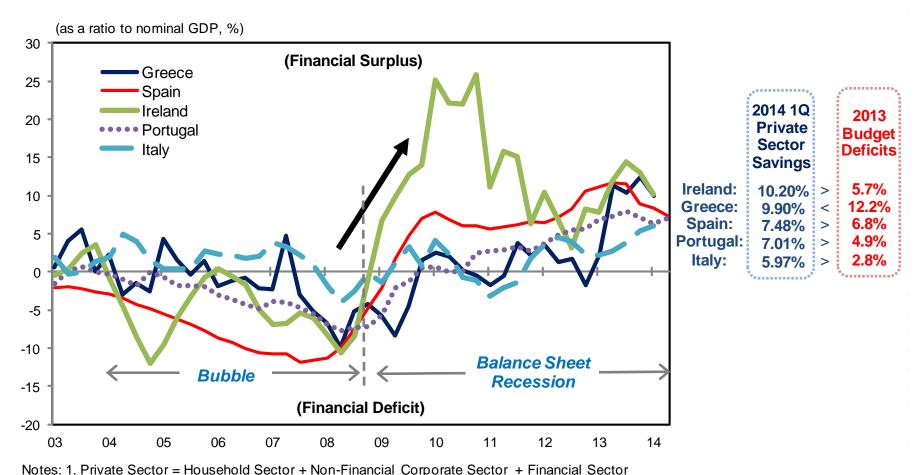




85 86 87 88 89 90 91 92 93 94 95 96 97 98 99 00 01 02 03 04 05 06 07 08 09 10 11 12 13 14

Note: All entries are four-quarter moving averages. For the latest figures, four-quarter averages ending in 2014 Q2 are used. Sources: FRB, US Department of Commerce

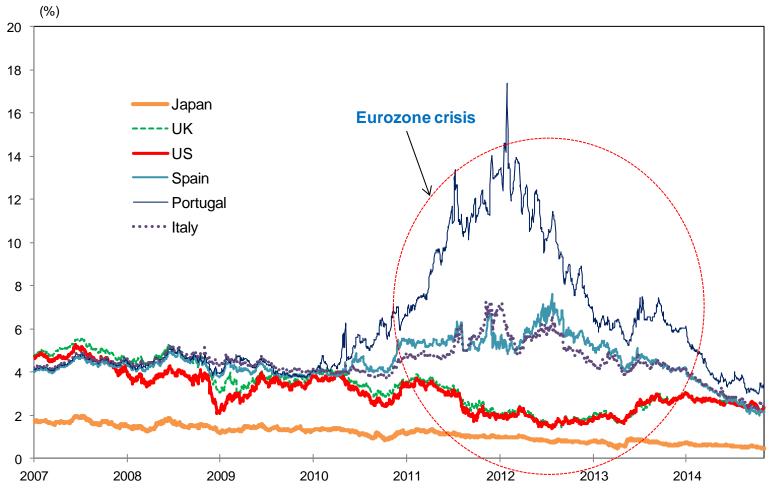
Exhibit 11. Europe in Balance Sheet Recession, but Maastricht Treaty **NOMURA** cannot Handle Private Sector Savings far more than 3% of GDP



2. All entries are four-quarter moving averages. For the latest figures, four-quarter averages ending in 2014 1Q (only Spain and Portugal, 2014 2Q) are used. Budget deficits in Euro area in 2013 are from Oct. 21, 2014 release by Eurostat.
Sources: Bank of Greece, Banco de España, National Statistics Institute, Spain, The Central Bank of Ireland, Central Statistics

Office Ireland, Banco de Portugal, Banca d'Italia and Italian National Institute of Statistics

Exhibit 12. Peripheral Eurozone Bond Yields Jumped because of De-stabilizing Capital Flows



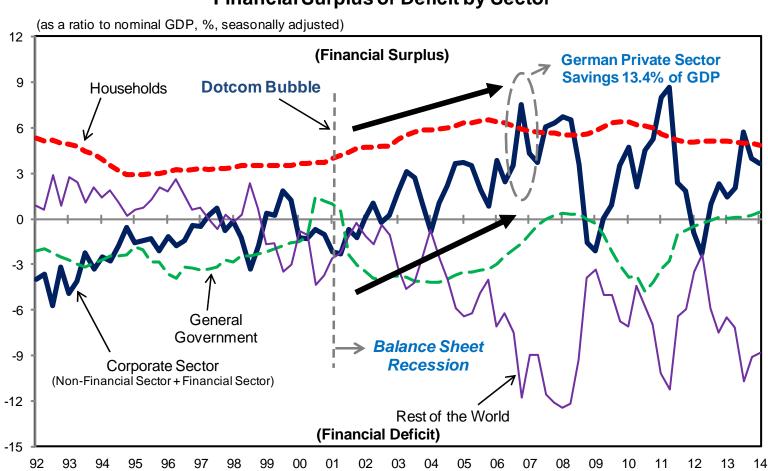
Note: As of Nov. 3, 2014. Source: Bloomberg

Exhibit 13. The Collapse of Neuer Markt in 2001 Pushed German Economy into Balance Sheet Recession



Exhibit 14. German Private Sector Refused to Borrow Money after the Dotcom Bubble



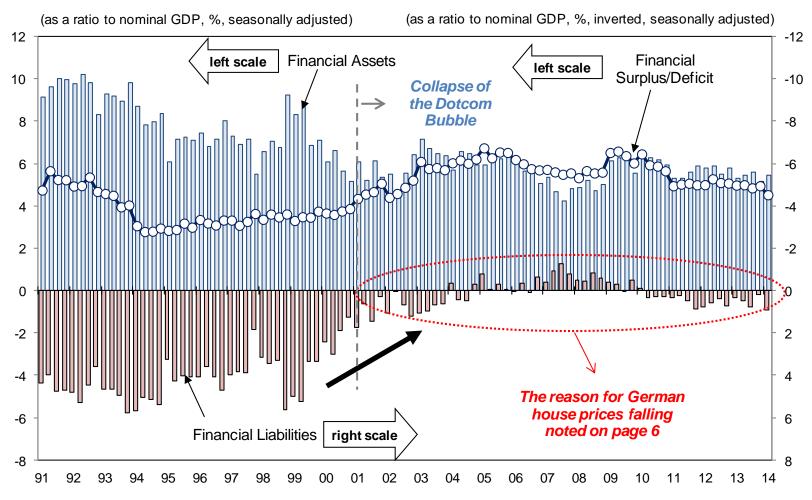


Financial Surplus or Deficit by Sector

Notes: The assumption of Treuhand agency's debt by the Redemption Fund for Inherited Liabilities in 1995 is adjusted.

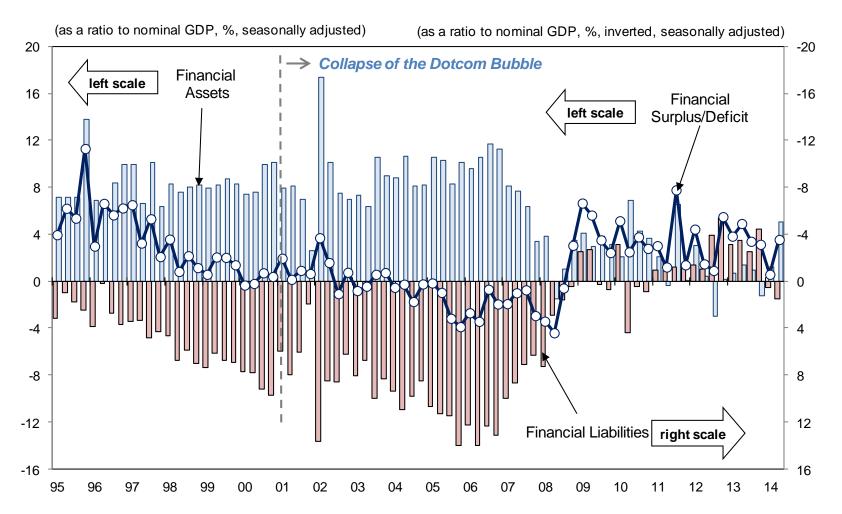
All entries are four-quarter moving averages. For the latest figures, four-quarter averages ending in 2014 Q1 are used. Source: Nomura Research Institute, based on the data of Bundesbank and Eurostat

Exhibit 15. German Households Stopped Borrowing altogether after the Dotcom bubble



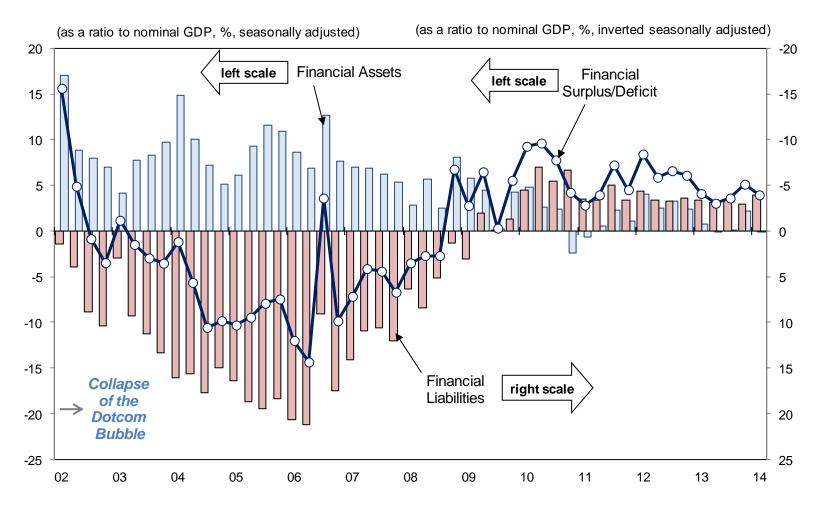
Note: Seasonal adjustments by Nomura Research Institute. Latest figures are for 2014 Q1. Sources: Nomura Research Institute, based on flow of funds data from Bundesbank and Eurostat

Exhibit 16. Spanish Households Increased Borrowings after the Dotcom Bubble: Now They Are Deleveraging



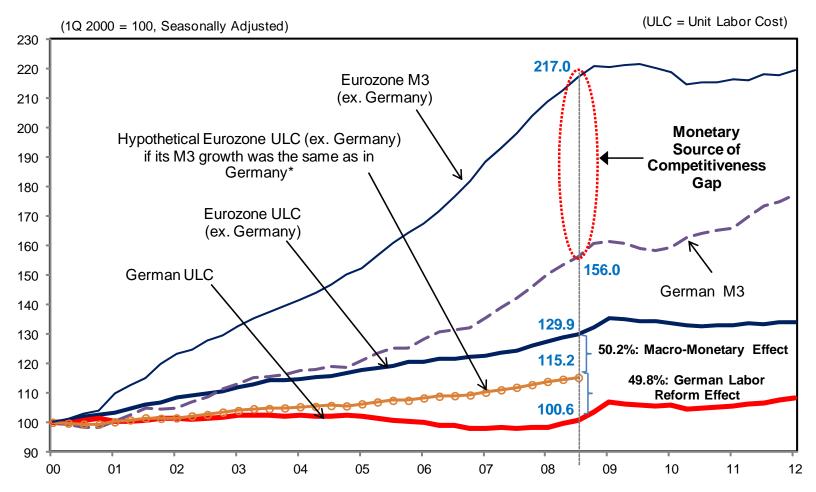
Notes: Seasonal adjustments by Nomura Research Institute. Latest figures are for 2014 Q2. Sources: Nomura Research Institute, based on flow of funds data from Banco de España and National Statistics Institute, Spain

Exhibit 17. Irish Households Increased Borrowings after the Dotcom Bubble: Now They Are Deleveraging



Notes: Seasonal adjustments by Nomura Research Institute. Latest figures are for 2014 Q1. Source: Nomura Research Institute, based on flow of funds data from Central Bank of Ireland and Central Statistics Office, Ireland

Exhibit 18. German-Eurozone (ex. Germany) Competitiveness Gap Has Macro (50.2%) and Micro (49.8%) Factors



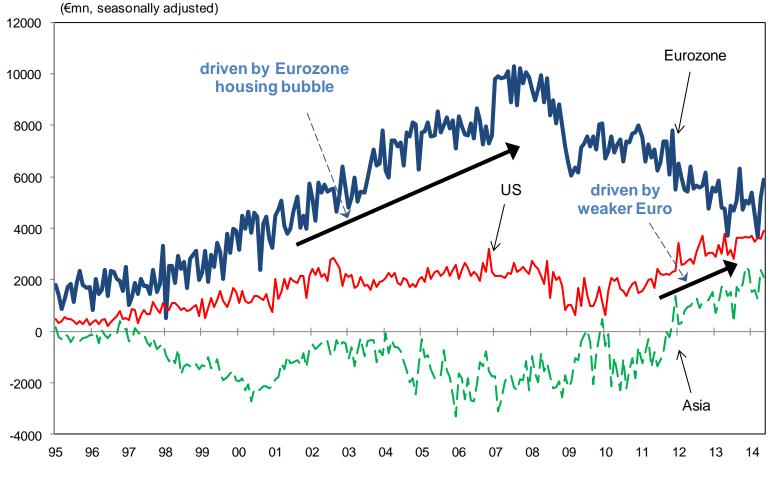
Note: * Parameters obtained from the regression result on Eurozone ULC (ex. Germany) on Eurozone M3 (ex. Germany), log(Eurozone ULC (ex.Germany)) = 3.155506 + log(Eurozone M3 (ex.Germany)) x 0.318227, applied to German M3 data indexed to 1Q 2000 = 100.

Sources: Nomura Research Institute, based on ECB, Eurostat and Deutsche Bundesbank data

Exhibit 19. Germany Recovered from Post-Dotcom Balance Sheet Recession by Exporting to other Eurozone Countries



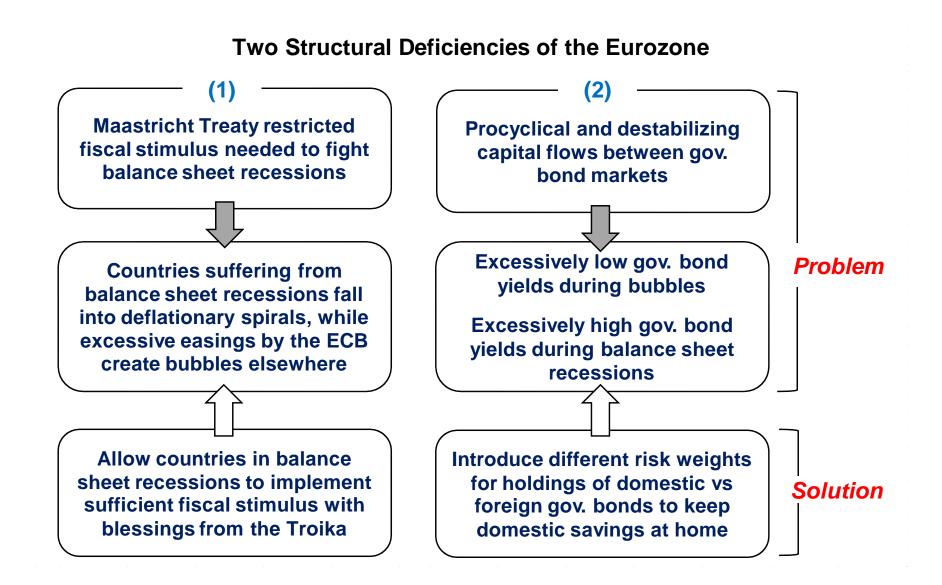
German Balance of Trade



Source: Deutsche Bundesbank

Exhibit 20. Two Modifications to Euro Requiring No German Money Are Sufficient to Resurrect Eurozone Economies







		Textbook Economy "Yang"	Balance Sheet Recession "Yin"
1) Fundamental driver		Adam Smith's "invisible hand"	Fallacy of composition
2) Private financial condition		Assets > Liabilities	Assets < Liabilities
3) Behavioral principle		Profit maximization	Debt minimization
4) Outcome		Greatest good for greatest number	Depression if left unattended
5) Monetary policy		Effective	Ineffective (liquidity trap)
6) Fiscal policy		Counterproductive (crowding-out)	Effective
7) Prices		Inflationary	Deflationary
8) Interest rates		Normal	Very low
9) Savings		Virtue	Vice (paradox of thrift)
10) Remedy for Banking Crists	a) Localized	Quick NPL disposal Pursue accountability	Normal NPL disposal Pursue accountability
	b) Systemic	Slow NPL disposal Fat spread	Slow NPL disposal Gov. capital injection
•• 11) Maastricht 3% gov. deficit rule		Stability and growth enhancing	Instability and depression inducing

Source: Based on Richard Koo, The Holy Grail of Macroeconomics: Lessons from Japan's Great Recession,

John Wiley & Sons, Singapore, 2008, p.176

NO/MURA

Appendix A-1

Any Authors named on this report are Research Analysts unless otherwise indicated

Important Disclosures

Online availability of research and conflict-of-interest disclosures

Nomura research is available on www.nomuranow.com/research, Bloomberg, Capital IQ, Factset, MarkitHub, Reuters and ThomsonOne. Important disclosures may be read at http://go.nomuranow.com/research/globalresearchportal/pages/disclosures/disclosures.aspx or requested from Nomura Securities International, Inc., on 1-877-865-5752. If you have any difficulties with the website, please email grpsupport@nomura.com for help.

The analysts responsible for preparing this report have received compensation based upon various factors including the firm's total revenues, a portion of which is generated by Investment Banking activities. Unless otherwise noted, the non-US analysts listed at the front of this report are not registered/qualified as research analysts under FINRA/NYSE rules, may not be associated persons of NSI, and may not be subject to FINRA Rule 2711 and NYSE Rule 472 restrictions on communications with covered companies, public appearances, and trading securities held by a research analyst account.

Nomura Global Financial Products Inc. ("NGFP") Nomura Derivative Products Inc. ("NDPI") and Nomura International plc. ("NIplc") are registered with the Commodities Futures Trading Commission and the National Futures Association (NFA) as swap dealers. NGFP, NDPI, and NIplc are generally engaged in the trading of swaps and other derivative products, any of which may be the subject of this report.

Any authors named in this report are research analysts unless otherwise indicated. *Industry Specialists* identified in some Nomura International plc research reports are employees within the Firm who are responsible for the sales and trading effort in the sector for which they have coverage. Industry Specialists do not contribute in any manner to the content of research reports in which their names appear.

Disclaimers

This document contains material that has been prepared by the Nomura entity identified at the top or bottom of page 1 herein, if any, and/or, with the sole or joint contributions of one or more Nomura entities whose employees and their respective affiliations are specified on page 1 herein or identified elsewhere in the document. The term "Nomura Group" used herein refers to Nomura Holdings, Inc. or any of its affiliates or subsidiaries and may refer to one or more Nomura Group companies including: Nomura Securities Co., Ltd. ('NSC') Tokyo, Japan; Nomura International plc ('NIplc'), UK; Nomura Securities International (nc. ('NSI'), New York, US; Nomura International (Hong Kong) Ltd. ('NIHK'), Hong Kong; Nomura Financial Investment (Korea) Co., Ltd. ('NFIK'), Korea (Information on Nomura analysts registered with the Korea Financial Investment Association ('KOFIA') can be found on the KOFIA Intranet at http://dis.kofia.or.kr); Nomura Singapore Ltd. ('NSL'), Singapore (Registration number 197201440E, regulated by the Monetary Authority of Singapore); Nomura Australia Ltd. ('NAL'), Australia (ABN 48 003 032 513), regulated by the Australian Securities and Investment Commission ('ASIC') and holder of an Australian financial services licence number 246412; P.T. Nomura Indonesia ('PTNI'), Indonesia; Nomura Securities Malaysia Sdn. Bhd. ('NSM'), Malaysia; NIHK, Taipei Branch ('NITB'), Taiwan; Nomura Financial Advisory and Securities (India) Private Limited ('NFASL'), Mumbai, India (Registered Address: Ceejay House, Level 11, Plot F, Shivsagar Estate, Dr. Annie Besant Road, Worli, Mumbai- 400 018, India; Tel: +91 22 4037 4037, Fax: +91 22 4037 4111; CIN No : U74140MH2007PTC169116, SEBI Registration No: BSE INB011299034, INE231299034, INF231299034, INF231299034, INF231299034, INF231299034, INF231299034, INE231299034, INF231299034, INE231299034, INE23129903





THIS MATERIAL IS: (I) FOR YOUR PRIVATE INFORMATION, AND WE ARE NOT SOLICITING ANY ACTION BASED UPON IT; (II) NOT TO BE CONSTRUED AS AN OFFER TO SELL OR A SOLICITATION OF AN OFFER TO BUY ANY SECURITY IN ANY JURISDICTION WHERE SUCH OFFER OR SOLICITATION WOULD BE ILLEGAL; AND (III) BASED UPON INFORMATION FROM SOURCES THAT WE CONSIDER RELIABLE, BUT HAS NOT BEEN INDEPENDENTLY VERIFIED BY NOMURA GROUP.

Nomura Group does not warrant or represent that the document is accurate, complete, reliable, fit for any particular purpose or merchantable and does not accept liability for any act (or decision not to act) resulting from use of this document and related data. To the maximum extent permissible all warranties and other assurances by Nomura group are hereby excluded and Nomura Group shall have no liability for the use, misuse, or distribution of this information.

Opinions or estimates expressed are current opinions as of the original publication date appearing on this material and the information, including the opinions and estimates contained herein, are subject to change without notice. Nomura Group is under no duty to update this document. Any comments or statements made herein are those of the author(s) and may differ from views held by other parties within Nomura Group. Clients should consider whether any advice or recommendation in this report is suitable for their particular circumstances and, if appropriate, seek professional advice, including tax advice. Nomura Group does not provide tax advice.

Nomura Group, and/or its officers, directors and employees, may, to the extent permitted by applicable law and/or regulation, deal as principal, agent, or otherwise, or have long or short positions in, or buy or sell, the securities, commodities or instruments, or options or other derivative instruments based thereon, of issuers or securities mentioned herein. Nomura Group companies may also act as market maker or liquidity provider (within the meaning of applicable regulations in the UK) in the financial instruments of the issuer. Where the activity of market maker is carried out in accordance with the definition given to it by specific laws and regulations of the US or other jurisdictions, this will be separately disclosed within the specific issuer disclosures.

This document may contain information obtained from third parties, including ratings from credit ratings agencies such as Standard & Poor's. Reproduction and distribution of third party content in any form is prohibited except with the prior written permission of the related third party. Third party content providers do not guarantee the accuracy, completeness, timeliness or availability of any information, including ratings, and are not responsible for any errors or omissions (negligent or otherwise), regardless of the cause, or for the results obtained from the use of such content. Third party content providers give no express or implied warranties, including, but not limited to, any warranties of merchantability or fitness for a particular purpose or use. Third party content providers shall not be liable for any direct, indirect, incidental, exemplary, compensatory, punitive, special or consequential damages, costs, expenses, legal fees, or losses (including lost income or profits and opportunity costs) in connection with any use of their content, including ratings. Credit ratings are statements of opinions and are not statements of fact or recommendations to purchase hold or sell securities. They do not address the suitability of securities or the suitability of securities for investment purposes, and should not be relied on as investment advice.

Any MSCI sourced information in this document is the exclusive property of MSCI Inc. ('MSCI'). Without prior written permission of MSCI, this information and any other MSCI intellectual property may not be reproduced, re-disseminated or used to create any financial products, including any indices. This information is provided on an "as is" basis. The user assumes the entire risk of any use made of this information. MSCI, its affiliates and any third party involved in, or related to, computing or compiling the information. Without limiting any of the foregoing, in no event shall MSCI, any of its affiliates or any third party involved in, or related to, computing or compiling the information have any liability for any damages of any kind. MSCI and the MSCI indexes are services marks of MSCI and its affiliates.

NOMURA

Russell/Nomura Japan Equity Indexes are protected by certain intellectual property rights of Nomura Securities Co., Ltd. and Russell Investments. Nomura Securities Co., Ltd. and Russell Investments do not guarantee the accuracy, completeness, reliability, or usefulness thereof and do not account for business activities and services that any index user and its affiliates undertake with the use of the Indexes.

Investors should consider this document as only a single factor in making their investment decision and, as such, the report should not be viewed as identifying or suggesting all risks, direct or indirect, that may be associated with any investment decision. Nomura Group produces a number of different types of research product including, among others, fundamental analysis, quantitative analysis and short term trading ideas; recommendations contained in one type of research product may differ from recommendations contained in other types of research product, whether as a result of differing time horizons, methodologies or otherwise. Nomura Group publishes research product in a number of different ways including the posting of product on Nomura Group portals and/or distribution directly to clients. Different groups of clients may receive different products and services from the research department depending on their individual requirements. Clients outside of the US may access the Nomura Research Trading Ideas platform (Retina) at http://go.nomuranow.com/equities/tradingideas/retina/

Figures presented herein may refer to past performance or simulations based on past performance which are not reliable indicators of future performance. Where the information contains an indication of future performance, such forecasts may not be a reliable indicator of future performance. Moreover, simulations are based on models and simplifying assumptions which may oversimplify and not reflect the future distribution of returns.

Certain securities are subject to fluctuations in exchange rates that could have an adverse effect on the value or price of, or income derived from, the investment. The securities described herein may not have been registered under the US Securities Act of 1933 (the '1933 Act'), and, in such case, may not be offered or sold in the US or to US persons unless they have been registered under the 1933 Act, or except in compliance with an exemption from the registration requirements of the 1933 Act. Unless governing law permits otherwise, any transaction should be executed via a Nomura entity in your home jurisdiction.

This document has been approved for distribution in the UK and European Economic Area as investment research by NIplc. NIplc is authorised by the Prudential Regulation Authority and regulated by the Financial Conduct Authority and the Prudential Regulation Authority. NIplc is a member of the London Stock Exchange. This document does not constitute a personal recommendation within the meaning of applicable regulations in the UK, or take into account the particular investment objectives, financial situations, or needs of individual investors. This document is intended only for investors who are 'eligible counterparties' or 'professional clients' for the purposes of applicable regulations in the UK, and may not, therefore, be redistributed to persons who are 'retail clients' for such purposes. This document has been approved by NIHK, which is regulated by the Hong Kong Securities and Futures Commission, for distribution in Hong Kong by NIHK. This document has been approved for distribution in Australia by NAL, which is authorized and regulated in Australia by the ASIC. This document of this document, where it concerns securities, futures and foreign exchange, issued by their foreign affiliates in respect of recipients who are not accredited, expert or institutional investors as defined by the Securities and Futures Act (Chapter 289). Recipients of this document in Singapore should contact NSL in respect of matters arising from, or in connection with, this document. Unless prohibited by the provisions of Regulation S of the 1933 Act, this material is distributed in the US, by NSI, a US-registered broker-dealer, which accepts responsibility for its contents in accordance with the provisions of Rule 15a-6, under the US Securities Exchange Act of 1934.

NOMURA

This document has not been approved for distribution to persons other than 'Authorised Persons', 'Exempt Persons' or 'Institutions' (as defined by the Capital Markets Authority) in the Kingdom of Saudi Arabia ('Saudi Arabia') or 'professional clients' (as defined by the Dubai Financial Services Authority) in the United Arab Emirates ('UAE') or a 'Market Counterparty' or 'Business Customers' (as defined by the Qatar Financial Centre Regulatory Authority) in the State of Qatar ('Qatar') by Nomura Saudi Arabia, NIplc or any other member of Nomura Group, as the case may be. Neither this document nor any copy thereof may be taken or transmitted or distributed, directly or indirectly, by any person other than those authorised to do so into Saudi Arabia or in the UAE or in Qatar or to any person other than 'Authorised Persons', 'Exempt Persons' or 'Institutions' located in Saudi Arabia or 'professional clients' in the UAE or a 'Market Counterparty' or 'Business Customers' in Qatar . By accepting to receive this document, you represent that you are not located in Saudi Arabia or that you are an 'Authorised Person', an 'Exempt Person' or an 'Institution' in Saudi Arabia or that you are a 'professional client' in the UAE or a 'Market Counterparty' or 'Business Customers' in Qatar and agree to comply with these restrictions. Any failure to comply with these restrictions may constitute a violation of the laws of the UAE or Saudi Arabia or Qatar.

NO PART OF THIS MATERIAL MAY BE (I) COPIED, PHOTOCOPIED, OR DUPLICATED IN ANY FORM, BY ANY MEANS; OR (II) REDISTRIBUTED WITHOUT THE PRIOR WRITTEN CONSENT OF A MEMBER OF NOMURA GROUP. If this document has been distributed by electronic transmission, such as e-mail, then such transmission cannot be guaranteed to be secure or error-free as information could be intercepted, corrupted, lost, destroyed, arrive late or incomplete, or contain viruses. The sender therefore does not accept liability for any errors or omissions in the contents of this document, which may arise as a result of electronic transmission. If verification is required, please request a hard-copy version.

Disclaimers required in Japan

Investors in the financial products offered by Nomura Securities may incur fees and commissions specific to those products (for example, transactions involving Japanese equities are subject to a sales commission of up to 1.404% on a tax-inclusive basis of the transaction amount or a commission of ¥2,808 for transactions of ¥200,000 or less, while transactions involving investment trusts are subject to various fees, such as commissions at the time of purchase and asset management fees (trust fees), specific to each investment trust). In addition, all products carry the risk of losses owing to price fluctuations or other factors. Fees and risks vary by product. Please thoroughly read the written materials provided, such as documents delivered before making a contract, listed securities documents, or prospectuses.

Nomura Securities Co., Ltd.

Financial instruments firm registered with the Kanto Local Finance Bureau (registration No. 142)

Member associations: Japan Securities Dealers Association; Japan Investment Advisers Association; The Financial Futures Association of Japan; and Type II Financial Instruments Firms Association.

Nomura Group manages conflicts with respect to the production of research through its compliance policies and procedures (including, but not limited to, Conflicts of Interest, Chinese Wall and Confidentiality policies) as well as through the maintenance of Chinese walls and employee training.

Additional information is available upon request and disclosure information is available at the Nomura Disclosure web page:

http://go.nomuranow.com/research/globalresearchportal/pages/disclosures/disclosures.aspx

Copyright © 2014 Nomura Securities Co., Ltd.. All rights reserved.