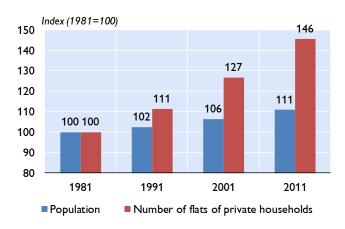
Structural Data on Austria's Property Market

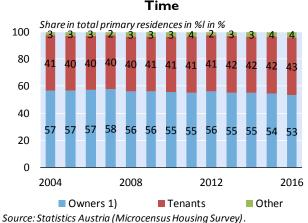
Demographics

Population and Number of Private Homes



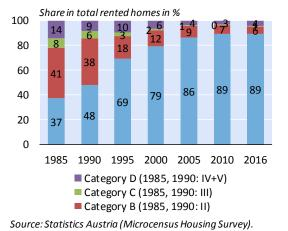
Source: Statistics Austria

Legal Status of Primary Home Residents over

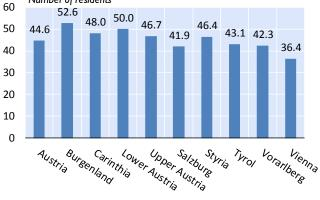


1) Incl. owner's relatives.

Housing Standards of Primary Residence: Tenants

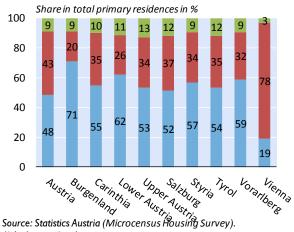


Average living space (square metre per person (2016) Number of residents 52.6



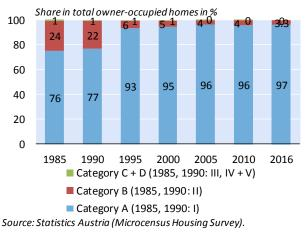
Legal Status of Primary Home Residents by Province (2016)

Source: Statistics Austria.



1) Incl. owner's relatives. Owners Tenants Other

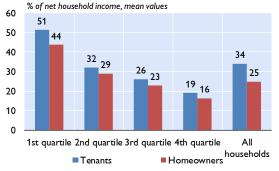
Housing Standards of Primary Residence: Home **Owners**



Note: Housing standards: A/I: central heating or similar, bathtub/shower, toilet; B/II: stove heating, bathtub/shower, toilet; C/III: indoor plumbing and toilet; D/(IV+V): indoor plumbing but no indoor toilet, or no indoor plumbing at all.

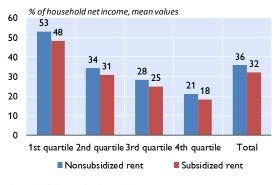
Burden of Housing Costs

Housing Costs Including Energy Costs Housing Cost Burden (2012)



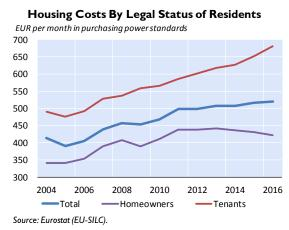
Source: OeNB Housing Cost Survey 2012.

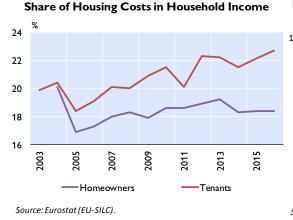
Housing Cost Burden (2012)



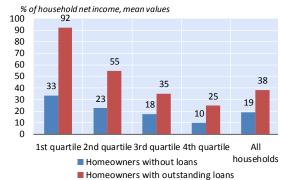
Source: OeNB Housing Cost Survey 2012.

Housing Costs Excluding Energy Costs



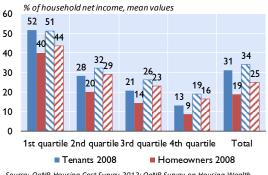


Housing Cost Burden (2012)

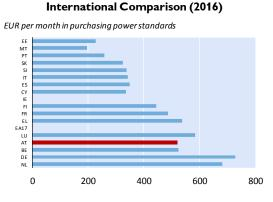


Source: OeNB Housing Cost Survey 2012.

Housing Cost Burden (2008 vs. 2012)

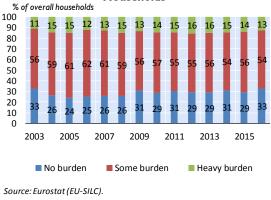


Source: $\ensuremath{\textit{OeNB}}$ Housing Cost Survey 2012: $\ensuremath{\textit{OeNB}}$ Survey on Housing Wealth 2008 .



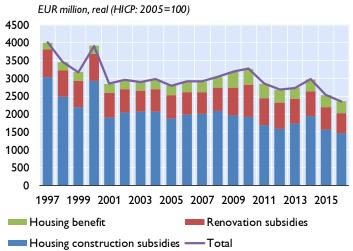
Source: Eurostat (EU-SILC).

Perceived Financial Burden of Housing Costs on Households

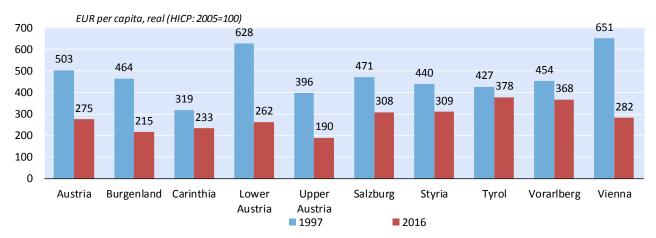


Housing Assistance

Expenditure on Housing Assistance



Source: Federal Ministry of Finance (data taken from regional housing construction reports), Statistics Austria.



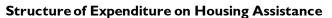
Per Capita Housing Assistance Expenditure in Austria and Its Provinces

Source: Federal Ministry of Finance (data taken from regional housing construction reports), Statistics Austria.

Expenditure on Housing Assistance in Austria

-	_				Memo items:		
	Housing construction subsidies EUR million	Renovation subsidies	Housing benefit, total	Housing assistance expenditure, total	HICP (1990=100)	Construction input price index (1990=100)	
1990	1,468	268.8	0.0	1,737	100	100	
1995	1,938	515.9	0.0	2,454	115	123	
2000	2,195	565.6	173.6	2,935	122	137	
2005	1,550	533.0	217.0	2,300	134	156	
2010	1,731	816.4	398.7	2,946	147	187	
2015	1,552	637.5	343.1	2,533	163	204	
2016	1,472	564.9	341.5	2,378	164	205	

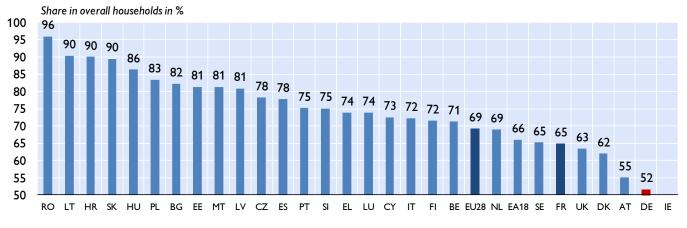
Source: Federal Ministry of Finance (data taken from regional housing construction reports), Statistics Austria.



% 100% 9 12 14 14 14 21 19 80% 23 24 24 28 28 60% 85 40% 79 75 67 65 62 59 59 20% 0% 1990 2010 2012 2014 2016 1995 2000 2005 Housing benefits Renovation subsidies Housing construction subsideis

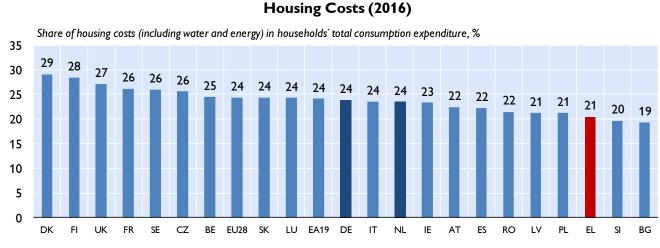
Source: Federal Ministry of Finance (data taken from regional housing

International Comparison

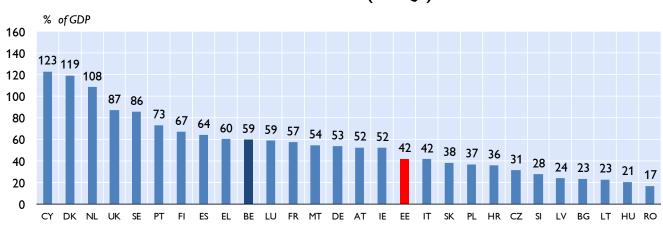


Owner-Occupied Housing (2016)

Source: Eurostat.



Source: Eurostat (IE: 2015).



Household Debt (2016Q4)

Source: EZB (BG: not available).